TRUSTED BATTERY SOLUTIONS















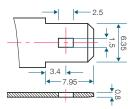


PDC-1275 12V 7.5 AH @ 20-hr. 12V 7.2 AH @ 10-hr.

Rechargeable Sealed Lead Acid Battery PDC - Deep Cycle AGM Series

TERMINALS (mm)

F2: Quick disconnect tabs, 0.250" x 0.032" - Mate with AMP. INC FASTON "250" series



Torque - Not Applicable

FEATURES

- AGM (absorbent glass mat) technology for superior performance
- Valve regulated, maintenance free spill proof construction
- Specialized paste formulation for true longer life deep cycle performance
- Special additives in the paste ensure excellent performance in deep discharge situations
- Power/volume ratio yielding unrivaled energy density
- Rugged vibration and impact resistant ABS case and cover (UL94-HB) Also available to UL94-V0

APPROVALS

- Approved for transport by air. D.O.T., I.A.T.A., F.A.A. and C.A.B. certified
- U.L recognized
- ISO9001:2015 Quality management systems

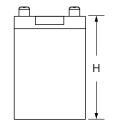
DIMENSIONS inch (mm)



5.95 (151) 2.56 (65) W: **H:** 3.72 (94.5) **HT:** 3.94 (100)

Tolerances are +/- 0.04 in. (+/- 1mm) and +/- 0.08 in. (+/- 2mm) for height dimensions. All data subject to change without notice





GLOBAL HEADQUARTERS

(USA AND INTERNATIONAL EXCLUDING EMEA) Power-Sonic Corporation

365 Cabela Dr Suite 300, Reno, Nevada 89523

T: +1 619 661 2020

E: customer-service@power-sonic.com

POWER-SONIC EMEA

(EMEA - EUROPE, MIDDLE EAST AND AFRICA)

Smitspol 4, 3861 RS Nijkerk, The Netherlands

T NL: + 31 33 7410 700 T UK: +44 1268 560 686 TFR: + 33 344 32 18 17

E: salesEMEA@power-sonic.com

PERFORMANCE SPECIFICATIONS

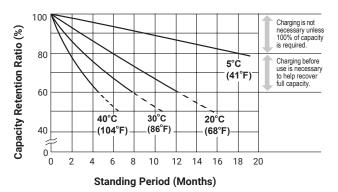
Nominal Voltage	12 volts (6 cells)
Nominal Capacity 20-hr. (375mA to 10.50 volts) 10-hr. (720mA to 10.50 volts) 8-hr. (890mA to 10.50 volts) 5-hr. (1.26A to 10.20 volts) 1-hr. (4.65A to 9.00 volts) 15-min. (14.2A to 9.00 volts)	7.50 AH 7.20 AH 7.10 AH 6.31 AH 4.65 AH 3.55 AH
Approximate Weight	5.51 lbs. (2.50 kg)
Internal Resistance (approx.)	18.0 milliohms
Max Discharge Current (7 Min.)	21.6 amperes
Max Short-Duration Discharge Current (10 Sec.)	72 amperes
Shelf Life (% of nominal capacity at 68°F (20°C) 1 Month 3 Month 6 Month	97% 91% 83%
Operating Temperature Range Charge Discharge	5°F (-15°C) to 122°F (50°C) -4°F (-20°C) to 140°F (60°C)
Case	ABS Plastic
Power Sonic Chargers	PSC-12800A-C PSC-122000A-C PSC-121000-PC PSC-122000-PC



PDC-1275 12V 7.5 AH @ 20-hr. 12V 7.2 AH @ 10-hr.

Rechargeable Sealed Lead Acid Battery
PDC - Deep Cycle AGM Series

SHELF LIFE & STORAGE



CHARGING

Cycle Applications: Apply constant voltage charge at 2.35v/c – 2.45v/c (14.1 – 14.7v for 12v Monobloc) at 20°C. Initial charging current should be set at less than 2.16Amps. Switch to float charge to avoid overcharging.

"Float" or "Stand-By" Service: Apply constant voltage charge of 2.25v/c – 2.30v/c (13.5 to 13.8 volts for 12v Monobloc at 20°C. When held at this voltage, the battery will seek its own current level and maintain itself in a fully charged condition.

Temperature Compensation: Charging Voltage for both Cyclic and Standby applications should be regulated in relation to ambient temperature. As temperature rises charging voltage should be reduced to prevent overcharge and increased as temperature falls to avoid undercharge.

For further charging information including temperature compensation factors, see Power Sonic Technical Manual/Power Sonic Charger specifications.

To ensure safe and efficient operation always refer to the latest edition of our Technical Manual, as published on our website © 2020. Power-Sonic Corporation. All rights reserved. All trademarks are the property of their respective owners. All data subject to change without notice. E&O.E

APPLICATIONS

- Medical
- Wind
- Golf Carts

- Solar
- Mobility

GLOBAL HEADQUARTERS

(USA AND INTERNATIONAL EXCLUDING EMEA)
Power-Sonic Corporation

365 Cabela Dr Suite 300, Reno, Nevada 89523

T: +1 619 661 2020

E: customer-service@power-sonic.com

POWER-SONIC EMEA

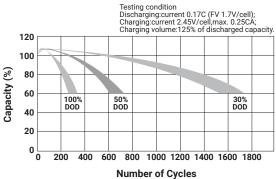
(EMEA – EUROPE, MIDDLE EAST AND AFRICA) Smitspol 4, 3861 RS Nijkerk,

The Netherlands T NL: + 31 33 7410 700 T UK: + 44 1268 560 686

TFR: + 33 344 32 18 17

E: salesEMEA@power-sonic.com

CYCLE LIFE IN RELATION TO DEPTH OF DISCHARGE Testing condition



CHARGERS

Power Sonic offers a wide range of chargers suitable for batteries with a variety of capacities.

Please refer to our website for more information on our switch mode and transformer type chargers.

Please contact our technical department for advice if you have difficulty in locating a suitable charger.

FURTHER INFORMATION

Please refer to our website **www.power-sonic.com** for a complete range of useful downloads, such as product catalogs, material safety data sheets (MSDS), ISO certification, etc.

